

Maximising Your Rise & Release Membership

A Content and Resource Checklist to Help You Stay Organised

BY ISOBEL ANDERSON



Get Started

COMPLETE THESE 10 STEPS TO GET THE MOST OUT OF RISE & RELEASE!

| Join the Facebook Group and review the Start Here unit in the Guides Section |
|--|
| Log into the Members Area |
| Bookmark <u>this page</u> for quick access |
| Watch the Foundations Video Series |
| Watch the 4 Phase Success Path Overview |
| Take the 4 Phase Success Path Assessment |
| Watch the 4 Phase Success Path Training for Your Phase |
| Review the Markers for Your Phase |
| Subscribe to the Rise & Release Calendar |
| Block off at least 1 hour in your week to dive into the Rise & Release content that will move you through your phase and towards your music goals. |
| Dive into the content in your phase to get your music Rise & Release going! |

This simple checklist will help make sure you're maximising your Rise & Release Membership and making use all of the amazing, Rise & Release-inducing resources available to you!



Stay Informed



CALENDAR

Subscribe to our Rise & Release


Calendar to add all of our events
and content releases to your
calendar.

We also add all the events into our calendar in the <u>Facebook</u> group here.



FACEBOOK GROUP ANNOUNCMENTS


Be sure to stay up to date on our events and important posts in the Facebook group by checking the Announcements section HERE.



EMAILS

You will receive emails from us with all the details of what's new and upcoming inside Rise & Release.

Make sure to check your inbox!





RISE & RELEASE FOUNDATIONS

Visit the <u>Rise & Release</u>
<u>Foundations area</u> for a reminder of what you can expect inside the membership, where to get started, how to use our community, and where to find the trainings and resources you need.

RISE & RELEASE SUCCESS PATH

The Rise & Release Success Path and Rise & Release Markers will keep you on track and moving forward with your music.

in your members area to find out which phase you're in, and get access to a curated playlist for your specific phase. To move to the next phase, you can retake the phase assessment at any time. You can view all of the content inside Rise & Release at any time, regardless of what phase you're in, by using the menu option and selecting the type of content you wish to view.

RISE & RELEASE FACEBOOK GROUP

In the <u>Guides section</u> of the Facebook group, you will find a Start Here section designed to familiarise you with the Facebook group. Refer back to the Guides section of the Facebook group often, as it's like the filing system that organizes and contains all the Rise & Release Facebook Community content and resources.

Check in with the <u>Announcements</u> <u>section</u> of the Facebook group frequently, as Team FDIYM will pin new announcements, events, or any latest updates here.



Master Your Rise & Release Content in Your Members Area

Your <u>Rise & Release Members Area</u> is the most exclusive and robust library of it's kind, packed with resources, templates and trainings to support your artistry, with curated content for exactly what you need based on your music priorities at any given moment.

RISE & RELEASE CONTENT LIBRARY

Inside of Rise & Release, we release one new piece of content every Wednesday. Each month, you will receive:

WEEK 1

A Live Workshop with Isobel. This training takes place inside the Rise & Release Facebook group and the recording is added to your Rise & Release members area.

WEEK 2

Template accessible inside your Rise & Release members area.

WEEK 3

Live Q&A with Isobel taking place inside the Rise & Release Facebook group and the recording is added to your Rise & Release members area. You can submit your questions here anytime.

WEEK 4

A motivational challenge during the 4th week of every month inside the Facebook group giving you accountability to take action on the trainings and tools we've shared during the month.



Master Your Rise & Release Content in Your Members Area

SEARCHIE SEARCH FEATURE

Use the Searchie search function in your members area to search your Rise & Release content for a specific keyword or topic. This will provide you with a list of resources, and even show you the exact point in any video where Isobel mentions the topic or keyword.



PODCAST SUPPORT

Grab your headphones and get ready to dive into a perfectly curated playlist of Girls Twiddling Knobs episodes <u>housed in your</u> <u>members area</u> and designed to support you in your current Rise & Release phase.





Find Your Support System in our Community

Our <u>Rise & Release Community</u> gives you access to an incredible support network of like-minded course creators who are all on the same mission -- to prepare, create, release and monetise their music projects and increase their impact on the world.

GET STARTED

Check out the <u>Start Here</u> section to learn more about our Facebook group and how to use it.

We add trainings and important posts into the guides section of the Facebook group so you can quickly reference them at any time. Check it out here.




RISE & RELEASE BADGES

Download and post these badges to share your milestones and wins in our Rise & Release Community.



COMMUNITY CONNECTIONS

Our Rise & Release Facebook
Group is the perfect place to
connect, collaborate and get
support from fellow women in
music in varying stages of music
creation and releasing. Make sure
you are using the group by
posting your wins, updates and
giving support to the community.





Wondering when and where to ask your questions in RIse & Release? We've got you covered! Check out the resources below.

HOME RECORDING ACADEMY Q&A VAULT

Find answers to your most frequently asked course creation and launch questions in the HRA Q&A Vault.

FACEBOOK GROUP

Use the search bar in the Rise & Release Facebook
Group for keywords
related to your question or post your question in the community to receive feedback and support from our members.

Add #AskTeamFDIYM or #Ask to ask questions of Team FDIYM.

LIVE Q&A WITH ISOBEL

Submit your questions for Isobel' Live Q&A anytime right <u>here.</u>

While we recommend attending as many live experiences as you can, you don't need to be live to have your questions answered! You can submit your questions anytime and catch the replay to hear Isobel's response.

SUPPORT

Email us at info@femalediymusician.com for any questions regarding your account or membership.